
MY VOICE, MY SCHOOL Parent/Guardian Survey 2018 Report

HOW TO READ THIS REPORT



RESPONSE RATE

My School's Response Rate

- Results not reported for schools with a response rate less than 30%
- Response rate estimated by dividing the school's April 2016 enrollment by total number of children parents report having at the school.

SCHOOL RECOMMENDATION

How likely are parents to recommend this school, on a scale of 1 to 10?

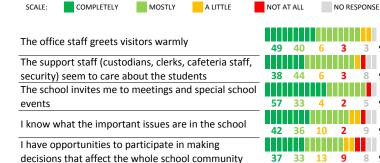
My School's Average Score

8.8

%

51%

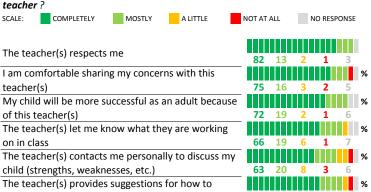
SCHOOL COMMUNITY My School's Score 35 WEAK How much do you agree with the following statements about your child's school?



PARENT-TEACHER PARTNERSHIP

My School's Score	64	STRONG
-------------------	----	--------

How much do you agree with the following statements about your child's



MEASURE SCORES

• Scores are calculated by aggregating the response items in that measure, giving more weight to those reponse items that are harder to agree with.

• Because schools are compared to other schools in the district, performance may be labeled "weak" despite having a majority of positive responses to individual items.

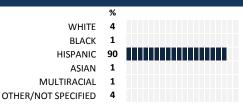
SCORE SCALE

80-100 VERY STRONG 60-79 STRONG

40-59 NEUTRAL 20-39 WEAK

0-19 VERY WEAK

SURVEYED PARENT RACE



SCHOOL SAFETY

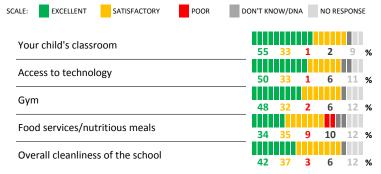
How much do you agree with the following statements about your child's school?

SCALE: COMPLETELY MOSTLY A LITTLE	NOT AT ALL NO RESPONSE
My child is safe going to and from school	57 28 3 1 11 %
My child is safe at school	57 29 2 1 12 %
My child feels like they are part of a community at	
this school	55 28 4 1 12 %
My child's social and emotional needs are met at	
this school	49 32 4 2 13 %
Bullying is NOT a problem at this school	33 29 14 12 11 %

QUALITY OF FACILITIES

My School's Score	53	NEUTRAL
-------------------	----	---------

How would you rate the quality of the following facilities at your school?



ADDITIONAL ITEMS

How much do you agree with the following statements?

now much do you agree with the joilowing statements:				
SCALE: MOSTLY A LITTLE	NOT AT ALL NO RESPONSE			
The school's policies and programs reflect the				
diversity of the families in the community	39 44 5 1 11 %			
Students and parents are treated fairly regardless				
of social or cultural background	61 26 3 1 9 %			
There are many different ways I can be involved				
with the school	47 32 7 2 13 %			



support my child in school

68 19 **5 2**